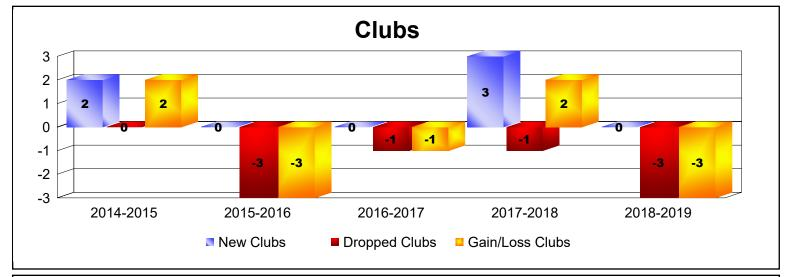
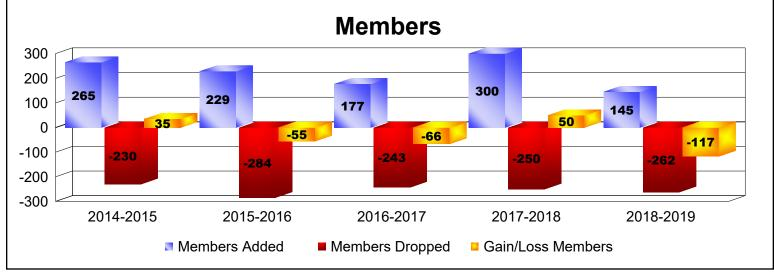
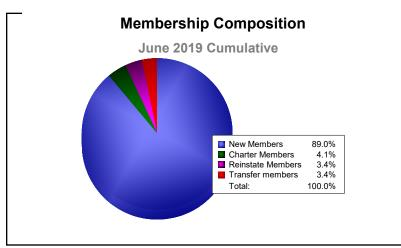
District LB 3

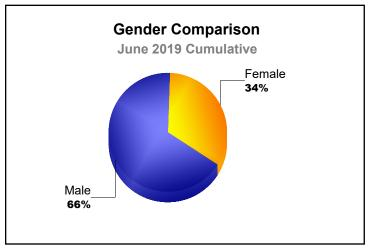
As of June 2019 Cumulative

Year	New Clubs	Dropped Clubs	Gain/ Loss Clubs	New Members	Charter Members	Reinstate Members	Transfer Members	Total Member Added	Total Members Dropped	Gain/ Loss Members
2014-2015	2	0	2	175	73	10	7	265	-230	35
2015-2016	0	-3	-3	203	8	15	3	229	-284	-55
2016-2017	0	-1	-1	171	0	6	0	177	-243	-66
2017-2018	3	-1	2	207	84	6	3	300	-250	50
2018-2019	0	-3	-3	129	6	5	5	145	-262	-117
Average	1	-2	-1	177	34	8	4	223	-254	-31









MBR0065 Page 1 of 1 10/23/2019 1:29:17PM